Characterizing the Cognitive and Mental Health Benefits of Exercise and Video Game Playing: The Brain and Body Study.

Conor J. Wild^{1, 2*}, Sydni G. Paleczny^{1*}, Alex Xue², Roger Highfield⁴, Adrian M. Owen^{1, 2, 3}

¹Western Institute for Neuroscience, Western University, Ontario, Canada

² Department of Physiology and Pharmacology, Western University, Ontario, Canada

³ Department of Psychology, Western University, Ontario, Canada

⁴ Science Museum Group, United Kingdom

* Co-first authors

Corresponding authors: Conor J. Wild (cwild@uwo.ca), Sydni G. Paleczny (spaleczn@uwo.ca)

Abstract

Two of the most actively studied modifiable lifestyle factors, exercise and video gaming, are regularly touted as easy and effective ways to enhance brain function and/or protect it from age-related decline. However, some critical lingering questions and methodological inconsistencies leave it unclear what aspects of brain health are affected by exercise and video gaming, if any at all. In a global online study of over 1000 people, we collected data about participants' physical activity levels, time spent playing video games, mental health, and cognitive performance using tests of short-term memory, verbal abilities, and reasoning skills from the Creyos battery. The amount of regular physical activity was not significantly related to any measure of cognitive performance; however, more physical activity was associated with better mental health as indexed using the PHQ-2 and GAD-2 screeners for depression and anxiety. Conversely, we found that more time spent playing video games was associated with better cognitive performance but was unrelated to mental health. We conclude that exercise and video gaming have differential effects on the brain, which may help individuals tailor their lifestyle choices to promote mental and cognitive health, respectively, across the lifespan.

Introduction

The past decade has seen a proliferation of research into preventative medicine, and whether modifiable lifestyle factors can improve cognitive and mental health (Clare et al., 2017; S. Song et al., 2022). Two of the most well studied lifestyle factors, physical exercise and video game playing, are commonly suggested as activities that enhance cognitive functioning—such as the ability to store and recall information in memory, solve problems, and communicate-and protect these faculties from age-related decline (Clare et al., 2017; Erickson et al., 2019, 2022; Hillman et al., 2008; S. Song et al., 2022; Toril et al., 2014; Vázguez et al., 2018). It has also been suggested that physical activity and/or video gaming may positively influence mental health and well-being by decreasing symptoms of depression and anxiety (Hu et al., 2020; Kandola & Stubbs, 2020; Smith & Merwin, 2021). Lifestyle changes that incorporate these activities are often recommended for aging populations, because age is the single greatest risk factor for developing dementia (Alzheimer's Association, 2024; Pike et al., 2022), and in some cases, early interventions may help prevent disease progression (Livingston et al., 2020; Sabbagh et al., 2020). It is unsurprising then, that this uptick in scientific interest has been accompanied by a booming industry of related products and interventions that claim to preserve or enhance brain function. Given this, there is an urgent need to fully unravel the relationship between exercise, video gaming, and brain health to both inform health policy and guide individuals toward interventions that truly promote healthy aging.

Many studies have suggested that a relationship exists between exercise, cognition, and mental health, although the exact nature of this relationship remains unclear (Chang et al., 2012; Colcombe & Kramer, 2003; Etnier et al., 2006; Kelly et al., 2014; Roig et al., 2013; Schuch & Vancampfort, 2021; Smith et al., 2010; Smith & Merwin, 2021). Nevertheless, this literature has led the World Health Organization (WHO) to state that regular moderate-to-vigorous physical activity (MVPA) has "beneficial effects on cognition" for adults, older adults, and adults living with disability (World Health Organization, 2020). However, a more recent umbrella analysis of the literature (Ciria et al., 2023) suggests that there is little to no evidence supporting a causal link between exercise and cognition once various methodological shortcomings are taken into consideration. For example, low statistical power, small effect sizes, publication bias, mixed findings, and varying analytical designs cast significant doubt on the results of many studies (Ciria et al., 2023). It is also worth noting that the precise cognitive functions studied within this research context have often been poorly defined and/or inconsistent. Some studies have described benefits to executive functioning, attention, or memory (Bliss et al., 2021; Colcombe &

Kramer, 2003) although often these claims are made based on measures of global cognition pooled across dissimilar studies and inconsistent cognitive assessment tools (D. Song et al., 2018; Sun et al., 2021; Wade et al., 2020). Studies investigating the relationship between exercise and mental health have similar limitations, including publication bias, small effect sizes, and inconsistent results (Hu et al., 2020). In short, it remains unclear exactly what aspects of cognitive function and psychological well-being are improved by exercise - if any at all.

A similarly incomplete picture emerges from research seeking to establish a link between video game playing and brain function. For example, while it is well established that, in healthy adults, simplistic "brain training" games do not have any measurable cognitive impact beyond the specific task being trained (Owen et al., 2010; Simons et al., 2016; Stojanoski et al., 2018), more complex, immersive, and demanding video games (Green & Bavelier, 2003) may augment perceptual and cognitive abilities with extensive training (Bediou et al., 2018, 2023; Chaarani et al., 2022; Dale et al., 2020; Green et al., 2017; Green & Seitz, 2015; Pedraza-Ramirez et al., 2020). Most of these positive findings, however, are based on studies of healthy young adults and may not generalize to older or patient populations. In fact, meta-analyses of the association between video gaming and brain health in older adults reveal conflicting results (Mansor et al., 2020; Palaus et al., 2017; Sala et al., 2018; Toril et al., 2014; Vázquez et al., 2018). For example, some studies have suggested that video gaming may be beneficial to executive control processes including working memory, response inhibition and reasoning (Basak et al., 2008) as well as affective well-being (Johannes et al., 2021), while other studies have shown it to be detrimental to aspects of cognitive and mental health (Ballou & Zendle, 2022; Burke & Lucier-Greer, 2021; Király et al., 2018).

To address some of the outstanding questions in this field, we performed an international online study of the relationships between physical activity, video game playing, cognition, and mental health in younger, middle-aged, and older adults. Volunteers completed demographic, clinical and psychological questionnaires, as well as the Creyos (formerly Cambridge Brain Sciences) online cognitive assessment battery. Creyos consists of 12 tasks that collectively assess a broad range of cognitive abilities, including verbal skills, memory, reasoning abilities, and processing speed. The battery has been used in numerous large cohort studies (Hampshire et al., 2012; Wild et al., 2018, 2022) and provides detailed information about a variety of brain functions and the cognitive domains that they support. The analyses of this international sample allowed comparisons to be made between specific demographic and health-related variables, and to account for their influence when interpreting the results. Based on the existing literature,

we hypothesized that both exercise and video gaming would be related to cognition and/or mental health, although the exact nature of this relationship would likely vary in terms of the specific benefits observed and when during the lifespan they occur.

Methods

Participants & Study Design

Recruitment was accomplished through online social media advertisements, radio and news broadcasts, and word of mouth. Participants were eligible to participate if they had access to a laptop or desktop computing device with an active internet connection, were over the age of 18, able to read English, and did not have any motor difficulties. The study was approved by Western University's Research Ethics Board (protocol ID #124031, approved Dec 11, 2023) and all participants provided informed implied consent prior to participating. After reviewing the study procedures, participants were asked to complete an online demographic and health questionnaire, followed by the 12-task Creyos cognitive battery, then additional online questionnaires about physical activity and video gaming (see below).

Measures

Demographic & Health Questionnaires

Demographic and general health information included items about age, level of education, employment status, sex (as assigned at birth), gender (*"What gender do you identify as?"*, as free-form input), and diagnosed neurological, developmental, and pre-existing health conditions. Gender responses were inspected by the researchers and grouped into one of four emergent categories: male, female, non-binary, and other. In cases where the participant did not provide a gender or made an impertinent response, it was assumed that their gender identity matched their response to "sex assigned at birth" (if indicated).

Physical Activity

Participants completed the Physical Activity Adult Questionnaire (PAAQ; (Colley et al., 2018; Garriguet et al., 2015) – which produces a self-reported estimate of the number of minutes of moderate-to-vigorous physical activity (MVPA) in multiple domains and in total for the past

week. From the total number of MVPA minutes, participants were classified as to whether or not they met the WHO guidelines for physical activity (i.e., whether they achieved 150 minutes or more of MVPA in the past week).

Video Game Playing

Video game use was quantified with the Bavelier Lab Video Game Questionnaire (VGQ; (*Bavelier Lab Video Game Questionnaire*, 2022) version 2022 (adapted from Green et al., 2017). Briefly, participants were asked to estimate the average number of hours per week they spent playing different genres of video games within the past 12 months. The original scoring scheme for this instrument produces a very fine-grained categorization of gamers who play action-based video games as it has strict criteria that delineate four types of "action video gamer players". In our sample, few participants met any of these criteria (i.e., most were not classified as action gamers), and most of those who played action games at all *also* played other genres. Given the strong overlap in gaming genres within our sample we would not have been able to separate genre-specific effects, so we simply categorized participants as non-gamers (zero hours per week), infrequent gamers (more than zero but less than three hours per week), or frequent gamers (3+ hours per week in one or more genres).

Measures of Cognitive Performance

The 12-task Creyos battery assesses aspects of memory, attention, planning, and reasoning, using a web-based interface that can be self-administered at home through any internet browser (Hampshire et al., 2012). The Creyos battery has been used in similar large-scale studies to assess the effects of sleep (Wild et al., 2018), COVID-19 (Wild et al., 2022), and lifestyle factors on cognitive functioning among the general population (Nichols et al., 2024). Furthermore, these tests have been validated in patients with anatomically specific brain lesions, in neurodegenerative populations, in pharmacological intervention studies, and their neural correlates have been well studied using functional neuroimaging in healthy adults (Hampshire et al., 2012). The 12 tests (detailed in the supplementary materials of some of our previous studies; e.g., (Hampshire et al., 2012; Wild et al., 2018) are: 1) Number Ladder (visuospatial working memory); 2) Spatial Span (spatial short-term memory); 3) Token Search (working memory); 4) Paired Associates (episodic memory); 5) Rotations (mental rotation); 6) Grammatical Reasoning (verbal reasoning); 7) Polygons (visuospatial processing); 8) Odd One Out (deductive reasoning); 9) Spatial Planning (planning); 10) Feature Match (attention); 11) Double Trouble (response inhibition); 12) Digit Span (verbal short-term memory).

Rather than separately examining the individual outcomes of the cognitive tasks, which have been shown to share considerable variance (Hampshire et al., 2012; Wild et al., 2018), we used five higher-level composite scores of cognitive performance as the dependent variables in our analyses. These included three measures derived from a factor analysis (Hampshire et al., 2012; Wild et al., 2018) that reflect performance within three broad cognitive domains: 1) short-term memory (STM), 2) reasoning, and 3) verbal performance. A fourth measure, processing speed, was derived from reaction-time-based markers from the cognitive tasks (Wild et al., 2022) and a fifth measure was calculated as the overall (average) performance when all 12 individual tasks were considered. These five composite scores were calculated using transformations and parameters that were estimated using an entirely different data set - the normative group (N=7,832) described in Wild et al., 2022. First, individual test scores were centered (mean=0) and power transformed (Yeo-Johnson transformed) to have a standard deviation of 1.0. The three domain scores were calculated using the regression method (i.e., multiplying the 12 standardized scores by pseudo-inverse of the factor loading matrix and summing across tasks), where the loading matrix was derived from a Varimax-rotated Principal Components Analysis (PCA) of the normative dataset. The processing speed score was calculated similarly, except using standardized reaction-time based measures from the tasks and the loadings from only the first principal component of these measures in the normative group. The overall score was calculated as the average of the 12 standardized test scores. Finally, all composite scores were rescaled to have mean of zero and standard deviation of one within this study sample.

Measures of Mental Health

Mental health was assessed using the GAD-2 screener for anxiety symptoms (Kroenke et al., 2007) and the PHQ-2 screener for symptoms of depression (Kroenke et al., 2003). The GAD-2 screener consists of two items based on the GAD-7 (Spitzer et al., 2006) and has demonstrated acceptable sensitivity and specificity for categorizing generalized anxiety disorder (Plummer et al., 2016). The PHQ-2 screener consists of the first two items of the PHQ-9 (Kroenke et al., 2001), which ask about the frequency of depressed mood and anhedonia, and has been shown to have sensitivity of 83% and specificity of 92% for categorizing major depression (Kroenke et al., 2003). For both scales, ordinal scores are obtained by summing the points from each question, with a total score of 3 or greater marking the cut-off for identifying possible generalized anxiety disorder (GAD-2) or depression (PHQ-2).

Data Analysis

Software

Most analyses were performed in Python (version 3.9.12), using the following packages: Datalad (v1.0.0; data history and tracking), Pandas (v2.2.2; for data preprocessing and manipulation), Numpy (v1.2.4; numeric computing backend), Statsmodels (v0.13.5; building and estimating linear and ordinal regression models).

Additional analyses were performed in R (v4.4.1) with the packages MASS (v7.30-60.2; ordinal logistic regression models), brant (v0.3-0; Brant test of the parallel regression assumption for ordinal logit models), emmeans (v1.10.4; estimating and displaying marginal means and probabilities from regression models), ggplot2 (v3.5.1; plots), and dplyr (v1.1.4) and tidyverse (v.2.0.0) for data manipulation.

All code used for cleaning, running analyses, and creating figures is available at: [*insert Github link here*].

Data Preprocessing

Multiple datasets (three questionnaires and one set of cognitive test scores) were exported from their respective platforms and preprocessed to convert data field types, remove extraneous fields, and score questionnaire materials, and then were combined using participants' unique study identifiers. The combined dataset was then subjected to a series of filtering stages to remove participants: with invalid ages, who did not speak English, who reported a diagnosis of Alzheimer's disease, other forms of dementia, Parkinson's disease, multiple sclerosis, a neurodevelopmental motor disorder, or cancer. Note, individuals with the diagnoses listed above were excluded from our analyses because it was not known whether their diagnosis was current, whether the disease directly affected brain function (e.g. brain tumors), and/or if they were receiving treatment(s) that might affect cognition. Those who reported unusually high numbers for numeric entry questions, who had a cognitive score more than 4 standard deviations from the mean, or who were missing any data from the cognitive tests, mental health screeners, the PAAQ, or the VGQ were also excluded. Thresholds for "unusually high" numbers were determined using visual inspection of discontinuities and/or breakpoints within the data for each question. See **Table 1** for details and results.

Statistical Analyses

Linear multiple regression was used to predict each of the five measures of cognitive performance from participants' lifestyle factors (physical activity and video gaming) and additional covariates. In these five models, the effect of physical activity was modeled as a single binary predictor (i.e., "passed_WHO_guidelines"; whether or not participants met the WHO guidelines for at least 150 minutes of MVPA during the past week) and the effect of video gaming was modeled with a set of two dummy regressors that coded infrequent and frequent gamers (baseline being non-gamers). Covariates of no interest included: age (mean centered continuous linear regressor), gender (2 binary dummy predictors for female and other categories, with male as the baseline), completion of post-secondary education (binary predictor), and the presence of a pre-existing health condition (binary predictor indicating one or more of diabetes, obesity, hypertension, stroke, heart attack, coronary artery disease, or concussion). The parameters of these 5 models were estimated using ordinary least squares (OLS) because the dependent variables (and the residuals after model fitting) were normally distributed.

Given the non-normal outputs of the GAD-2 and PHQ-2, ordinal logistic regression (McCullagh, 1980) was used to model the associations between these measures and physical activity, video gaming, and covariates. These models included all the same predictors as the OLS regression models with additional parameters for the thresholds between levels of the ordinal scale and were estimated using maximum likelihood.

A key assumption underlying ordered logistic regression is that of proportionality – the parallel regression or parallel lines assumption – which assumes that the effect of each predictor variable should be the same across all levels of the outcome variable. We tested this assumption for PHQ-2 and GAD-2 models using the Brant test (Brant, 1990), which estimates separate logistic regression models for each threshold of the outcome and compares the coefficients across levels. If the effect of a predictor is significantly different across thresholds, it indicates that the proportionality assumption is violated for that predictor. The test could not converge given the low number of samples with a gender of "other", so we excluded these data rows from any ordinal regression models. The test also produces an overall result that indicates whether any of the predictors violate the proportionality assumption. According to this test, the ordinal regression model for PHQ-2 scores did not violate this assumption ($\chi^2_{(35)} = 31.31$, p = 0.65), but there was evidence that the model for GAD-2 scores did ($\chi^2_{(35)} = 49.63$, p < 0.05).

Therefore, we collapsed the scale into four new categories: 0-1, 2-3, 4-5, and 6. A regression model for this alternative GAD-2 scale satisfied the Brant test for proportionality ($\chi^2_{(14)}$ = 21.91, *p* = 0.08).

To statistically test the relationship between a brain health measure (a dependent variable) and a lifestyle factor (a set of independent variables), likelihood ratio tests (LRT) were used to compare two nested models: the full model (H₁) containing all factors and covariates, and a reduced model (H₀) that did not contain the regressors belonging to the factor of interest. A significant LRT indicates that the more complex model, which included the additional predictors of interest, provided a better fit to the data; in other words, that there is a relationship between the additional factor and the dependent variable after accounting for all covariates and the other lifestyle factor. Results were considered statistically significant if *p* < 0.05 when Bonferroni-corrected for 14 comparisons (two factors – physical activity and video gaming – for each of seven models).

Following a significant LRT, we used estimated marginal means computed from the H_1 (full) model to compare the outcome score (adjusted for covariates) between levels of the lifestyle factor. Pairwise comparisons of the adjusted means were conducted to test for statistically significant differences, and *p*-values were Bonferroni adjusted for the number of comparisons within each set of tests.

Results

Participants

A total of 2627 individuals signed up to participate via our online study platform. 2513 participants remained after removing duplicate email addresses and invalid entries. Of those, 1412 appeared in the cognitive dataset and at least one questionnaire (**Table 1** - first row). After filtering for unlikely responses, outliers, and missing data, the final sample retained 927 individuals (**Table 1**). Participant demographics and health characteristics are summarized in **Table 2**.

Table 1. Data filtering stages. Remaining total sample size (Total N) is reported following each step, in addition to the change in sample size from the previous step (Delta). Thresholds for "unusually high" numbers were determined using visual inspection of discontinuities and/or breakpoints within the data for each question.

Preprocessing Stage	Total N	Delta
Merge datasets	1412	+1412
Age outside of range 18 - 98 years	1404	-8
Does not speak English	1337	-67
Diagnosed with neurological condition or cancer	1292	-45
Reported >10 concussions	1285	-7
Consumes >30 units of caffeine / week.	1276	-9
Reported consuming >20 units of alcohol / day	1185	-91
Reported consuming >20 units of cannabis / day	1179	-6
Reported smoking >20 cigarettes / day	1169	-10
Speaks >25 languages	1152	-17
PAAQ >1800 minutes of MVPA / week	1027	-125
At least one cognitive test score >4 SDs from mean	1005	-25
At least one cognitive test score missing	986	-19
GAD-2 / PHQ-2 - no data available	981	-5
PAAQ - no data available	975	-6
VGQ - no data available	925	-50

Measure	Value
n	925
Age, mean (<i>SD;</i> IQR)	55.28 (<i>14.4</i> ; 47-65)
Gender, n (%) Female Male Non-binary Other	564 (61.0%) 352 (38.1%) 4 (0.4%) 5 (0.5%)
Education Level, n (%)	
Completed postsecondary education Less than (or some) postsecondary education	768 (83.0%) 157 (17.0%)
Employment Status, n (%) Retired Not retired	312 (33.7%) 613 (66.3%)
Country of Residence (Top 4), n (%) United Kingdom Canada USA France	714 (77.5%) 124 (13.5%) 29 (3.1%) 10 (1.1%)
Pre-Existing Health Conditions, n (%) Hypertension Diabetes Obesity Coronary artery disease Concussion Stroke Heart attack	104 (11.2%) 49 (5.3%) 48 (5.2%) 24 (2.6%) 24 (2.6%) 12 (1.3%) 11 (1.2%)
Neurological Diagnoses (Top 4), n (%) ADHD Dyslexia ASD Dyspraxia	23 (2.5%) 21 (2.3%) 15 (1.6%) 2 (0.2%)
Physical Activity	
PAAQ MVPA mins/week, mean (SD, min - max)	357.86 (294.03, 0.00 - 1740.00)
Passed WHO Guidelines, n (%) Did not pass WHO Guidelines, n (%)	678 (73.2%) 247 (26.8%)
Video Gaming, n (%) Frequent gamers Infrequent gamers Non gamers	230 (24.9%) 378 (40.9%) 317 (34.2%)
PHQ-2 Score, n (%) 0 1 2 3	629 (68.0%) 124 (13.4%) 119 (12.9%) 19 (2.1%)

Table 2. Participant Demographics, Health Characteristics, Lifestyle Factors & Brain Health Measures

	4 12 (1.3%) 5 8 (0.9%) 6 14 (1.5%)
GAD-2 Score, n (%)	$\begin{array}{cccc} 0 & 542 \ (58.6\%) \\ 1 & 193 \ (20.9\%) \\ 2 & 126 \ (13.6\%) \\ 3 & 20 \ (2.2\%) \\ 4 & 19 \ (2.1\%) \\ 5 & 10 \ (1.1\%) \\ 6 & 15 \ (1.6\%) \end{array}$

Data Descriptives

On the PAAQ, participants reported an average of 356.82 MVPA minutes per week (SD = 292.26, min=0.00, max=1740.00), and 73.24% of the sample met or exceeded the WHO recommendation of 150 minutes in the past week. In terms of video game use, 317 participants reported that they did not play any video games at all in the last year, 381 were classified infrequent gamers, and 229 were classified as frequent gamers.

Descriptive statistics of lifestyle factors and mental health measures are shown in **Table 2**. On the GAD-2 and PHQ-2 screeners, the mode for each scale was a score of zero, which corresponds to good mental health. The number of participants who were flagged for potential generalized anxiety disorder (i.e., GAD-2 >=3) was 63, and the number of participants flagged for depression (PHQ-2 >= 3) was 52.

Statistics describing the 12 raw cognitive test scores are reported in **Table S1**. As described in the methods, composite cognitive scores were re-scaled to have mean of zero and SD of one.

Associations Between Lifestyle Factors, Cognition, Mental Health

Physical Activity

Likelihood ratio tests were used to examine whether the effect of physical activity (i.e., >150 minutes MVPA in the past week) was associated with cognitive scores or mental health screeners (see **Supplementary Table S2** for complete statistics of all comparisons). There were no significant associations between physical activity and cognitive scores (all uncorrected

p-values > 0.05). However, there was a significant association with PHQ-2 scores (LR₍₁₎ = 11.70, $p_{unc} = <0.001$, $p_{adj} = <0.01$) and GAD-2 scores (LR₍₁₎ = 9.00, $p_{unc} = <0.005$, $p_{adj} = <0.05$). Parameters and associated statistics from full H_1 OLS regression models (cognitive scores) and ordinal logistic regression models (mental health scores) are reported in **Tables 3 and 4**, respectively. For both mental health screeners, the "passed_WHO_guidelines" coefficients were negative (**Table 4**), indicating that meeting the WHO recommendation for physical activity was associated with lower (better) scores on both of these mental health screeners.

To better describe this association, we examined the estimated marginal probabilities (similar to estimated marginal means) of obtaining a specific screener score given the participants' physical activity (**Figure 1**). The statistical results of all pairwise comparisons between predicted marginal probabilities are presented in **Table S3**. In summary, on the PHQ-2, individuals who met the WHO guidelines were significantly more likely to score zero (estimate = 0.119, z = 3.23, $p_{adj} < 0.01$), and less likely to score 1 (estimate = -0.027, z = 3.10, p < 0.05) and 2 (estimate = -0.060, z = 3.12, $p_{adj} < 0.05$). The differences were diminished at the higher end of the scale, as there were no significant differences between predicted probabilities for PHQ-2 scores of 4, 5, or 6. A similar pattern was observed for the GAD-2: those who met the WHO guidelines for PA were more likely to score 0-1 (estimate = 0.088, z = 2.57, $p_{adj} < 0.05$) and less likely to score 2-3 (estimate = -0.064, z = 2.64, $p_{adj} < 0.05$).

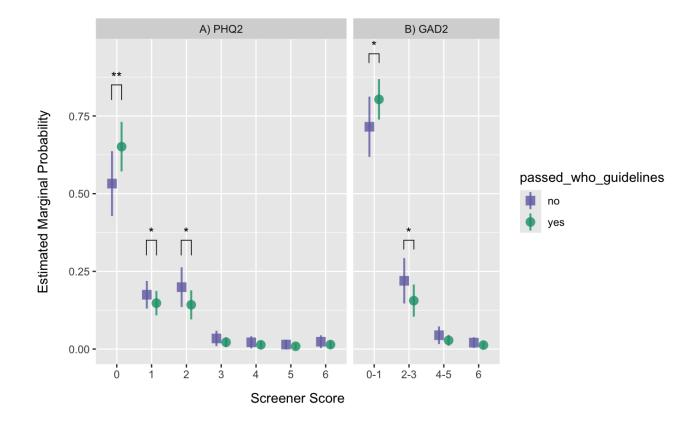


Figure 1 Estimated marginal probabilities of possible scores on the **A**) **PHQ-2** and **B**) **GAD-2**, given the level of physical activity ("passed_WHO_guidelines"). Data colour and shape indicate the level of the physical activity predictor (purple square = did not meet WHO MVPA guidelines; green circle = met or exceeded the WHO MVPA guidelines). Note that the GAD-2 was collapsed into fewer levels (4 instead of 7) to satisfy statistical assumptions for ordinal regression. Error bars represent 95% confidence intervals of the predicted probability. Brackets and asterisks indicate significant pairwise differences between groups at each possible score, Bonferroni-corrected for A) N=7 and B) N=4 comparisons (* $p_{adj} < 0.05$; ** $p_{adj} < 0.01$; *** $p_{adj} < 0.001$).

Video Gaming

The overall effect of video gaming (i.e., non-gamers, infrequent gamers, frequent gamers) on cognitive performance and mental health was again tested using likelihood ratio tests. After correcting for multiple comparisons, we found a significant association between video gaming and four of five cognitive performance scores: STM ($LR_{(2)} = 17.4$, $p_{unc} = <0.001$, $p_{adj} < 0.005$), reasoning ($LR_{(2)} = 21.65$, $p_{unc} = <0.001$, $p_{adj} = <0.001$), processing speed ($LR_{(2)} = 20.78$, $p_{unc} = <0.001$, $p_{adj} = <0.001$), and overall cognitive score ($LR_{(2)} = 38.48$, $p_{unc} = <0.001$, $p_{adj} = <0.001$). There were no significant associations between video gaming and PHQ-2 or GAD-2 scores (all corrected *p*s > 0.05; **Table S2**). Regression parameters and associated statistics from OLS regression models (cognitive scores) and ordinal logistic regression models (mental health scores) are reported in **Tables 3 and 4**, respectively.

Next, we used estimated marginal means and tests of pairwise differences to describe the associations between cognitive scores and playing video games. **Figure 2** displays the estimated marginal means of each cognitive score for each type of video gamer and summarizes the patterns of statistical differences between these groups. **Table S4** contains statistics for all the pairwise comparisons of estimated marginal means within each cognitive score. Simply, for the measures of overall performance and processing speed, frequent gamers performed better than infrequent gamers (adjusted ps < 0.001) and infrequent gamers performed better than non-gamers (adjusted ps < 0.05). In the STM domain, frequent and infrequent gamers scored significantly better than non-gamers (adjusted ps < 0.01) but there was no difference between those who played video games. In the reasoning domain, frequent gamers gamers performed better than infrequent gamers and non-gamers (adjusted ps < 0.05) but there was no difference between non-gamers and infrequent gamers.

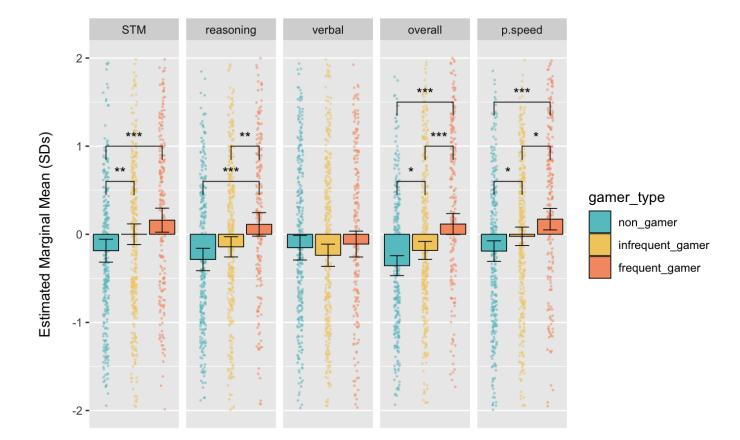


Figure 2 Estimated marginal means of cognitive scores. Coloured bars indicate the estimated marginal mean for each type of video game player (for each cognitive score) and error bars show the 95% confidence interval of the estimate. Individual raw data points are shown in the corresponding colour over each bar, but note that some data points are not displayed because the y-axis is truncated to +/- 2.0. Brackets and asterisks indicate significant pairwise differences between groups within each score type, Bonferroni-corrected for N=3 comparisons (* $p_{adj} < 0.05$; ** $p_{adj} < 0.01$; *** $p_{adj} < 0.001$).

Table 3: OLS parameter estimates for effects of interest from the full (H1) regression models estimated for each cognitive score. *Coef* = *coefficient value*, *SE* = *standard error*, *t* = *t*-*statistic*, *df* = *degrees of freedom*, *p.unc* = *uncorrected p-value for the associated t-statistic*, *CI* = 95% confidence intervals of the parameter estimate.

Regression Parameter	Score	Coef	SE	t	df	p.unc	95% CI Iower	95% Cl upper
passed_who_guidelines	STM	-0.116	0.068	-1.69	916	0.09	-0.25	0.02
	Reasoning	0.138	0.067	2.06	916	0.04	-0.00	0.27
	Verbal	-0.003	0.074	-0.042	916	0.96	-0.15	0.14
	Processing Speed	0.053	0.061	0.86	916	0.38	-0.07	0.17
	Overall	0.016	0.060	0.26	916	0.79	-0.10	0.13
frequent_gamer	STM	0.345	0.085	4.06	916	<0.001	0.18	0.51
	Reasoning	0.387	0.084	4.63	916	<0.001	0.22	0.55
	Verbal	0.042	0.091	0.46	916	0.64	-0.14	0.22
	Processing Speed	0.342	0.076	4.50	916	<0.001	0.19	0.49
	Overall	0.463	0.074	6.23	916	<0.001	0.32	0.60
infrequent_gamer	STM	0.199	0.070	2.84	916	0.005	0.06	0.34
	Reasoning	0.132	0.069	1.90	916	0.057	0.00	0.27
	Verbal	-0.064	0.076	-0.85	916	0.396	-0.21	0.08
	Processing Speed	0.182	0.063	2.89	916	0.004	0.06	0.31
	Overall	0.182	0.062	2.96	916	0.003	0.06	0.30

Additional covariates (not shown) included: age, gender, education, pre-existing health condition.

Table 4: Ordinal logistic regression parameters (estimated with maximum likelihood) for the effects of interest from regression models estimated for each mental health score. *Coef* = *coefficient value*, *SE* = *standard error*, t = t-*statistic*, df = degrees of freedom, p = uncorrected p-value for the associated *t*-*statistic*, CI = 95% confidence intervals of the parameter estimate.

Regression Parameter	Score	Coef	SE	t	df	p.unc	95% CI Lower	95% CI Upper
	phq2	-0.312	0.091	-3.43	903	<0.001	-0.49	-0.13
passed_who_guidelines	gad2	-0.311	0.103	-3.01	906	0.003	-0.51	-0.11
infraguent gemer	phq2	-0.024	0.101	-0.24	903	0.81	-0.22	0.17
infrequent_gamer	gad2	-0.040	0.112	-0.36	906	0.72	-0.26	0.17
	phq2	0.264	0.114	2.32	903	0.02	0.04	0.48
frequent_gamer	gad2	0.005	0.132	0.03	906	0.97	-0.25	0.26
0.0/1.0		-0.971	0.233	-4.17	903	<0.001	-1.43	-0.53
1.0/2.0		-0.789	0.085	-9.34	903	<0.001	-0.96	-0.62
2.0/3.0		-0.286	0.085	-3.37	903	<0.001	-0.45	-0.12
3.0/4.0	— phq2	-1.448	0.222	-6.51	903	<0.001	-1.88	-1.01
4.0/5.0		-1.539	0.281	-5.48	903	<0.001	-2.09	-0.99
5.0/6.0		-1.569	0.345	-4.55	903	<0.001	-2.24	-0.89
0.0/1.0		-0.849	0.262	-3.24	906	0.0012	-1.36	-0.34
1.0/2.0	gad2	-0.064	0.077	-0.83	906	0.41	-0.22	0.08
2.0/3.0	_	-0.587	0.18	-3.27	906	0.001	-0.94	-0.23

Additional covariates (not shown) included: age, gender, education, pre-existing health condition.

Age, Brain Health, and Lifestyle Factors

It has been proposed that physical activity and video gaming might be more important to brain health as we get older. In other words, the benefits afforded by these interventions might especially impact (or only be observed in) older individuals. To explicitly test this hypothesis, we examined whether there was a significant interaction between participants' age and the lifestyle factors when predicting cognitive scores in adults older than 50 years. As in the previous analyses, we used LRTs to test whether the inclusion of the interaction term (age*passed_WHO_guidelines, age*gamer_type) improved the model fit. However, we found no significant associations, even at an uncorrected level (**Supplementary Table S5**). To illustrate an example of this, we plotted the estimated marginal means for cognitive scores, as a function

of age and physical activity status (Figure 3); these plots clearly show that the downward trends of these scores with increasing age do not vary with physical activity.

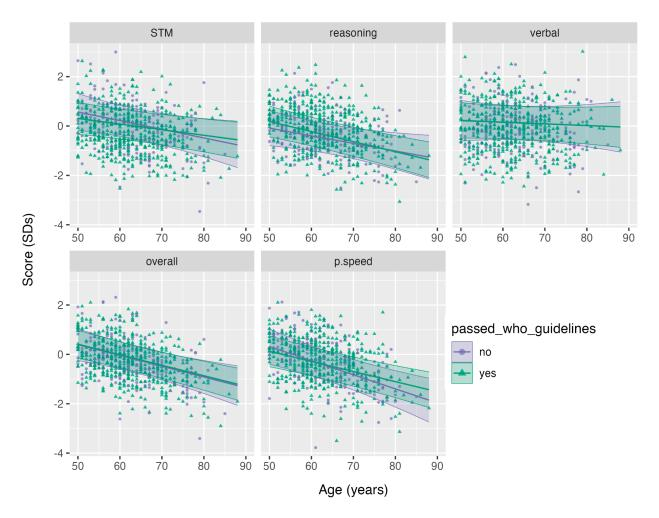


Figure 3 Cognitive scores as function of age for participants older than 50. Lines and shaded regions indicate the estimated marginal mean (predicted) score across the plotted age range with 95% confidence intervals. Raw data are plotted as individual data points, where colour and shape correspond to the group: (purple / circle) those that did not meet the WHO recommendations for 150 minutes of MVPA / week, and (green / triangle) those that did.

Discussion

From an initial international sample of more than 1000 participants, we demonstrated that physical activity and video gaming have different effects on cognitive performance and mental health. Physical activity was not associated with any measure of cognition; however, more frequent physical activity was associated with better mental health. In comparison, playing video games was found to be associated with better cognitive performance, but was not associated with mental health. It is important to clarify that the results do not indicate that one intervention is necessarily better than another; rather, that video gaming and physical exercise appear to have positive effects on cognition on the one hand, and mental health on the other.

Physical Activity and Brain Health

The present findings do not dispute the established benefits of physical activity on physiological health. That is to say, physical exercise undoubtedly improves physical fitness and has well-documented beneficial effects for general health (Posadzki et al., 2020). However, previous studies have also reported that regular exercise is associated with improved executive function (Bliss et al., 2021; Colcombe & Kramer, 2003; Guiney & Machado, 2013), a delay in onset of dementia (Larson et al., 2006), and better mental health (Schuch & Vancampfort, 2021; Smith & Merwin, 2021). These findings relate to a wide range of physical activities including aerobic exercise (Dustman et al., 1984), resistance training (Landrigan et al., 2020), and general physical activity with varied durations and intensities (Demurtas et al., 2020). In contrast, in the present study, we found no evidence that more frequent physical activity is related to cognitive ability. This result is consistent with recent meta-analyses and studies that have reported limited or no benefit of physical activity for cognition when methodological shortcomings are accounted for (Ciria et al., 2023; Coen et al., 2011; Diamond & Ling, 2019; D. Song et al., 2018; Sun et al., 2021; Verburgh et al., 2014; Wade et al., 2020), including low statistical power, small effect sizes, publication bias, mixed findings, and varying analytical designs (Ciria et al., 2023).

The current study also included an assessment of psychological health and well-being, and the results suggest that more frequent physical activity is associated with better mental health. Specifically, physical activity that exceeded WHO guidelines was associated with better scores on the PHQ-2 and the GAD-2 (reduced levels of depression and anxiety). In addition, there was a difference between those who had symptoms of anxiety/depression versus those who did not, based on whether they passed WHO guidelines. Specifically, on the PHQ-2, individuals who met

the WHO guidelines were significantly more likely to score zero (no depressive symptoms), and less likely to score 1 or 2 (mild depressive symptoms). Similarly, on the GAD-2, those who met the WHO guidelines were more likely to score 0-1 (no symptoms of anxiety) and less likely to score 2-3 (mild anxiety). To put this result in perspective, the probability of scoring less than 2 on the PHQ-2 (better mental health) was 80% when the WHO exercise recommendations were exceeded. But this probability was almost 10% less when the recommendations were *not* exceeded. Notably, differences were not observed at the higher end of either the PHQ-2 or the GAD-2, although reduced numbers of participants in those categories likely led to reduced statistical power. Nevertheless, this observation suggests that the effects observed were not driven by the severely depressed or anxious individuals in our sample; rather physical activity made the greatest difference at the lower end of both scales where symptoms were either mild or absent altogether.

These findings contribute to a growing body of evidence suggesting that regular exercise can significantly improve mental well-being. One of the primary physiological mechanisms driving this relationship is likely to be the modulation of neurotransmitter systems, particularly those involved in mood regulation (Mikkelsen et al., 2009). For example, physical activity stimulates the release of endogenous opioids, including endorphins, which are thought to produce feelings of euphoria, often referred to as the "runner's high" (Boecker et al., 2008; Stagg et al., 2011). Regular physical activity is also believed to increase the synthesis and release of serotonin, dopamine, and norepinephrine, neurotransmitters that are crucial for mood regulation and are often targeted by antidepressant medications (Lin & Kuo, 2013; Taylor et al., 2005). By upregulating these neurotransmitters, regular physical exercise may contribute to improved mood and reduce symptoms of depression and anxiety.

Another important physiological pathway is the hypothalamic-pituitary-adrenal axis, which is intimately linked to the body's stress response. Chronic stress is a well-established risk factor for mental health disorders, particularly depression and anxiety (Hoffman & al'Absi, 2004; Köhler et al., 2018). Exercise has been shown to regulate the hypothalamic-pituitary-adrenal axis by reducing baseline cortisol levels and enhancing the body's ability to cope with acute stress (Duclos & Tabarin, 2016). This stress-buffering effect may be another reason why the physically active individuals in our sample reported lower levels of depression and anxiety.

Physical activity is also associated with changes in brain-derived neurotrophic factor (BDNF), a protein that supports the growth, maintenance, and survival of neurons. Exercise has been

shown to upregulate BDNF levels, leading to increased neurogenesis and synaptic plasticity, which may have positive effects on mental health (Murawska-Ciałowicz et al., 2021; Sleiman et al., 2016).

Physical activity unquestionably improves cerebrovascular health (Posadzki et al., 2020), which increases blood flow to the brain, enhancing oxygenation and the delivery of nutrients. This improved vascular function can help protect against cognitive decline and enhance brain function (Barnes & Corkery, 2018), which may contribute to better mental health outcomes. Increased blood flow also helps to reduce inflammatory markers in the brain like C-reactive protein (CRP) and interleukin-6 (IL-6), which have been implicated in the pathophysiology of depression (Osimo et al., 2020).

Finally, physical activity has been shown to improve sleep quality, which plays a critical role in mental health (Alnawwar et al., 2023; João et al., 2018). Exercise can help regulate circadian rhythms and reduce symptoms of insomnia (Shen et al., 2023; Xie et al., 2021), both of which are closely linked to emotional well-being. Better sleep contributes to improved mood (Konjarski et al., 2018), cognitive function (Wild et al., 2018), and overall mental health (João et al., 2018).

Video Gaming and Brain Health

In this study, video gaming was found to be associated with improvements in cognitive ability, but not mental health. As noted in the Introduction, the previous literature in this area lacks consensus. For example, some studies have suggested that video gaming may be beneficial to executive control processes including working memory, response inhibition and reasoning (Basak et al., 2008) as well as affective well-being (Johannes et al., 2021), while other studies have shown it to be detrimental to aspects of cognitive and mental health (Ballou & Zendle, 2022; Burke & Lucier-Greer, 2021; Király et al., 2018). The current study benefited from having a relatively large number of participants and a comprehensive suite of cognitive tasks that assessed aspects of reasoning, problem-solving, attention, working memory, visuospatial and verbal skills. Indeed, close inspection of the results presented in Figure 2 suggests that some aspects of cognitive function (e.g., short-term memory and reasoning) may have benefited more from frequent video gaming than others (e.g., verbal skills). This may in part explain some of the inconsistencies observed in previous studies; particularly those in which the precise cognitive functions studied have been poorly defined and/or inconsistent (Mansor et al., 2020; Sala et al., 2018).

In the current study, self-report data was used to classify individuals as non-gamers, infrequent gamers or frequent gamers instead of relying on a continuous time-based measure. Previous studies have shown that, where self-report data is concerned, a Boolean measure (grouping individuals, e.g., passed WHO exercise guidelines or not, or infrequent vs. frequent gamers) is more appropriate than continuous time-based measures (Colley et al., 2019; Green et al., 2017). This classification design allowed us to identify a 'breakpoint' for just how much video gaming has a measurable effect on cognition. When comparing frequent gamers to non-frequent gamers, we observed similar results to when the total number of gaming hours was used. For example, there was a small difference between 0 and 0-3h, indicating a modest cognitive benefit for infrequent gamers compared to non-gamers. This suggests that the effects of video gaming on cognition not only depend on whether you play video games or not, but also on how often you play.

There are a variety of possible mechanisms by which video gaming may enhance cognition. For example, functional neuroimaging studies have shown that video games are associated with increased gray matter volume in the hippocampus (Brilliant T. et al., 2019; West et al., 2017), a region critical for memory and spatial reasoning (Rao et al., 2022). Video games also appear to enhance the functioning of the prefrontal cortex, which is involved in higher-order cognitive processes like decision-making, attention, and task-switching (Huang & Cheng, 2022; Kühn et al., 2014). Playing video games has also been found to increase the release of the neurotransmitter dopamine, presumably through its involvement in reward processing, motivation, and learning (Koepp et al., 1998). Whether these activities produce long-term changes in dopamine function is less clear, although in animal models, long-term exposure to stimulating environments has been shown to increase dopamine receptor density and improve dopamine-related behaviors, suggesting potential long-term benefits for humans (see Marques et al., 2021).

In addition to these structural and chemical changes, video games are well known to enhance visual attention and processing speed, through repetition and practice (Boot et al., 2008; Oei & Patterson, 2013). Action gamers tend to exhibit improved visual acuity and faster reaction times (Dye et al., 2009), presumably stemming from the rapid and dynamic visual demands of such video games.

While this study has established an association between physical activity and mental health on the one hand, and video gaming and cognitive abilities on the other, it is important to acknowledge a number of clear limitations. First, roughly 70% of our international sample exceeded the WHO exercise guidelines, which is likely not representative of the general population. Nevertheless, the fact remains that among a large population with a tendency towards regular exercise, an association exists with mental health. Second, most studies of exercise, including ours, have investigated the chronic effects of regular exercise (e.g., WHO guidelines > 150 minutes / week), rather than its acute (immediate) effects. We cannot, therefore, rule out the possibility that exercise exerts an immediate effect on cognition and several studies have suggested that this is the case (Basso & Suzuki, 2017; Chang et al., 2012; Hogan et al., 2013). Nevertheless, we have shown that regular exercise appears not to translate into more long-lasting improvements in cognition. Third, a robust literature exists suggesting that action games exert a disproportionate effect on cognitive performance relative to non-action computer games (Bediou et al., 2023). We were neither able to confirm nor refute this association in our sample as there were insufficient numbers of action gamers to make a statistically meaningful comparison. Finally, while we observed significant associations between physical exercise and mental health and between video gaming and cognitive performance, it is not possible to say that this is a causative relationship based on the current data. For example, more depressed or more anxious individuals may be less likely to exercise than their less depressed or less anxious counterparts. This explanation seems unlikely, however, because the association between physical activity and mental health scores was weakest among those with higher depression or anxiety ratings, suggesting that these symptoms were not the main drivers of the performance differences. Where video gaming and cognition is concerned, the direction of the effect seems rather less open to question. That is to say, while it is theoretically possible that those who have better cognition are more likely to play video games regularly, it seems more probable that regular gaming exerts a direct effect on aspects of cognitive performance.

These limitations aside, in the present study, we attempted to address some of the ambiguities arising from previous research though our methodological approach. For example, we accounted for variability within our cohort by adding levels of covariates to our analysis, as well as accounting for the influence of the *other* lifestyle factor (either video gaming or physical activity), which has frequently not been the case. That is, we investigated the effect of exercise *and* video gaming on mental health *and* cognitive ability, whereas many previous studies have primarily focused on one or the other of these factors. We also used a well-validated,

comprehensive cognitive assessment tool which taps into a variety of cognitive functions and domains. Moreover, this was an international study (albeit with most participants coming from the U.K., Canada and the U.S.A), rather than a group of participants tested within a laboratory setting and so the results may be more representative of the general population. That said, in at least one other study (Zotcheva et al., 2022), with a large sample size (N=945), no significant association was observed between exercise and cognition.

In conclusion, we have demonstrated that certain lifestyle interventions may enhance different aspects of cognitive and mental health, suggesting that one's overall brain health may benefit most from combinations of interventions. For example, activities that include a physical and cognitive component (e.g., 'exergaming' or yoga; Gavelin et al., 2021; Geda et al., 2011) may target multiple facets of brain health, potentially decreasing the likelihood of age-related cognitive impairment and protecting against mental health disorders. Research in this domain is important to identify which aspects of brain health are affected by certain lifestyle factors, in order to support health policies and inform individuals to choose activities that will preserve their mental and cognitive health with age.

References

Alnawwar, M. A., Alraddadi, M. I., Algethmi, R. A., Salem, G. A., Salem, M. A., & Alharbi, A. A.
(2023). The Effect of Physical Activity on Sleep Quality and Sleep Disorder: A
Systematic Review. *Cureus*, *15*(8), e43595. https://doi.org/10.7759/cureus.43595

Alzheimer's Association. (2024). What Are the Causes and Risk Factors of Alzheimer's and Other Dementias? Alzheimer's Disease and Dementia.

https://alz.org/alzheimers-dementia/what-is-alzheimers/causes-and-risk-factors

- Ballou, N., & Zendle, D. (2022). "Clinically significant distress" in internet gaming disorder: An individual participant meta-analysis. *Computers in Human Behavior*, *129*, 107140. https://doi.org/10.1016/j.chb.2021.107140
- Barnes, J. N., & Corkery, A. T. (2018). Exercise Improves Vascular Function, but does this Translate to the Brain? *Brain Plasticity*, *4*(1), 65–79. https://doi.org/10.3233/BPL-180075
- Basak, C., Boot, W. R., Voss, M. W., & Kramer, A. F. (2008). Can training in a real-time strategy video game attenuate cognitive decline in older adults? *Psychology and Aging*, 23(4), 765–777. https://doi.org/10.1037/a0013494
- Basso, J. C., & Suzuki, W. A. (2017). The Effects of Acute Exercise on Mood, Cognition, Neurophysiology, and Neurochemical Pathways: A Review. *Brain Plasticity*, 2(2), 127–152. https://doi.org/10.3233/BPL-160040

Bavelier Lab Video Game Questionnaire. (2022, November). https://www.unige.ch/fapse/brainlearning/vgg

Bediou, B., Adams, D. M., Mayer, R. E., Tipton, E., Green, C. S., & Bavelier, D. (2018).
Meta-analysis of action video game impact on perceptual, attentional, and cognitive skills. *Psychological Bulletin*, *144*(1), 77–110. https://doi.org/10.1037/bul0000130

Bediou, B., Rodgers, M. A., Tipton, E., Mayer, R. E., Green, C. S., & Bavelier, D. (2023). Effects of action video game play on cognitive skills: A meta-analysis. *Technology, Mind, and*

Behavior, *4*(1). https://doi.org/10.1037/tmb0000102

Bliss, E. S., Wong, R. H., Howe, P. R., & Mills, D. E. (2021). Benefits of exercise training on cerebrovascular and cognitive function in ageing. *Journal of Cerebral Blood Flow & Metabolism*, 41(3), 447–470. https://doi.org/10.1177/0271678X20957807

Boecker, H., Sprenger, T., Spilker, M. E., Henriksen, G., Koppenhoefer, M., Wagner, K. J., Valet, M., Berthele, A., & Tolle, T. R. (2008). The Runner's High: Opioidergic Mechanisms in the Human Brain. *Cerebral Cortex*, *18*(11), 2523–2531.
https://doi.org/10.1093/cercor/bhn013

- Boot, W. R., Kramer, A. F., Simons, D. J., Fabiani, M., & Gratton, G. (2008). The effects of video game playing on attention, memory, and executive control. *Acta Psychologica*, *129*(3), 387–398. https://doi.org/10.1016/j.actpsy.2008.09.005
- Brant, R. (1990). Assessing proportionality in the proportional odds model for ordinal logistic regression. *Biometrics*, *46*(4), 1171–1178.
- Brilliant T., D., Nouchi, R., & Kawashima, R. (2019). Does Video Gaming Have Impacts on the Brain: Evidence from a Systematic Review. *Brain Sciences*, 9(10), Article 10. https://doi.org/10.3390/brainsci9100251

Burke, B., & Lucier-Greer, M. (2021). Comparing video game engagement measures as related to individual and relational well-being in a community sample of adult gamers.
 Computers in Human Behavior Reports, *4*, 100136.
 https://doi.org/10.1016/j.chbr.2021.100136

- Chaarani, B., Ortigara, J., Yuan, D., Loso, H., Potter, A., & Garavan, H. P. (2022). Association of
 Video Gaming With Cognitive Performance Among Children. *JAMA Network Open*,
 5(10), e2235721. https://doi.org/10.1001/jamanetworkopen.2022.35721
- Chang, Y. K., Labban, J. D., Gapin, J. I., & Etnier, J. L. (2012). The effects of acute exercise on cognitive performance: A meta-analysis. *Brain Research*, *1453*, 87–101. https://doi.org/10.1016/j.brainres.2012.02.068

- Ciria, L. F., Román-Caballero, R., Vadillo, M. A., Holgado, D., Luque-Casado, A., Perakakis, P.,
 & Sanabria, D. (2023). An umbrella review of randomized control trials on the effects of physical exercise on cognition. *Nature Human Behaviour*, 7(6), 928–941.
 https://doi.org/10.1038/s41562-023-01554-4
- Clare, L., Wu, Y.-T., Teale, J. C., MacLeod, C., Matthews, F., Brayne, C., Woods, B., & Team,
 C.-W. study. (2017). Potentially modifiable lifestyle factors, cognitive reserve, and
 cognitive function in later life: A cross-sectional study. *PLOS Medicine*, *14*(3), e1002259.
 https://doi.org/10.1371/journal.pmed.1002259
- Coen, R. F., Lawlor, B. A., & Kenny, R. (2011). Failure to demonstrate that memory improvement is due either to aerobic exercise or increased hippocampal volume. *Proceedings of the National Academy of Sciences of the United States of America*, *108*(18), E89. https://doi.org/10.1073/pnas.1102593108
- Colcombe, S., & Kramer, A. F. (2003). Fitness Effects on the Cognitive Function of Older Adults: A Meta-Analytic Study. *Psychological Science*, *14*(2), 125–130. https://doi.org/10.1111/1467-9280.t01-1-01430
- Colley, R., Butler, G., Garriguet, D., Prince, S., & Roberts, K. (2018). Comparison of self-reported and accelerometer-measured physical activity in Canadian adults. *Health Reports / Statistics Canada, Canadian Centre for Health Information = Rapports Sur La Santé / Statistique Canada, Centre Canadien d'information Sur La Santé, 29*, 3–15.
- Colley, R., Butler, G., Garriguet, D., Prince, S., & Roberts, K. (2019). Comparison of self-reported and accelerometer-measured physical activity among Canadian youth. *Health Reports / Statistics Canada, Canadian Centre for Health Information = Rapports Sur La Santé / Statistique Canada, Centre Canadien d'information Sur La Santé, 30*, 3–12. https://doi.org/10.25318/82-003-x201900700001-eng
- Dale, G., Kattner, F., Bavelier, D., & Green, C. S. (2020). Cognitive abilities of action video game and role-playing video game players: Data from a massive open online course.

Psychology of Popular Media, 9(3), 347–358. https://doi.org/10.1037/ppm0000237

- Demurtas, J., Schoene, D., Torbahn, G., Marengoni, A., Grande, G., Zou, L., Petrovic, M.,
 Maggi, S., Cesari, M., Lamb, S., Soysal, P., Kemmler, W., Sieber, C., Mueller, C.,
 Shenkin, S. D., Schwingshackl, L., Smith, L., & Veronese, N. (2020). Physical Activity
 and Exercise in Mild Cognitive Impairment and Dementia: An Umbrella Review of
 Intervention and Observational Studies. *Journal of the American Medical Directors Association*, *21*(10), 1415-1422.e6. https://doi.org/10.1016/j.jamda.2020.08.031
- Diamond, A., & Ling, D. S. (2019). Aerobic-Exercise and resistance-training interventions have been among the least effective ways to improve executive functions of any method tried thus far. *Developmental Cognitive Neuroscience*, *37*, 100572. https://doi.org/10.1016/j.dcn.2018.05.001
- Duclos, M., & Tabarin, A. (2016). *Exercise and the Hypothalamo-Pituitary-Adrenal Axis*. https://karger.com/books/book/153/chapter/5090565/Exercise-and-the-Hypothalamo-Pitu itary-Adrenal
- Dustman, R. E., Ruhling, R. O., Russell, E. M., Shearer, D. E., Bonekat, H. W., Shigeoka, J. W.,
 Wood, J. S., & Bradford, D. C. (1984). Aerobic exercise training and improved
 neuropsychological function of older individuals. *Neurobiology of Aging*, *5*(1), 35–42.
 https://doi.org/10.1016/0197-4580(84)90083-6
- Dye, M. W. G., Green, C. S., & Bavelier, D. (2009). Increasing Speed of Processing With Action Video Games. *Current Directions in Psychological Science*, *18*(6), 321–326. https://doi.org/10.1111/j.1467-8721.2009.01660.x
- Erickson, K. I., Donofry, S. D., Sewell, K. R., Brown, B. M., & Stillman, C. M. (2022). Cognitive Aging and the Promise of Physical Activity. *Annual Review of Clinical Psychology*, *18*(Volume 18, 2022), 417–442. https://doi.org/10.1146/annurev-clinpsy-072720-014213
- Erickson, K. I., Hillman, C., Stillman, C. M., Ballard, R. M., Bloodgood, B., Conroy, D. E., Macko, R., Marquez, D. X., Petruzzello, S. J., & Powell, K. E. (2019). Physical Activity,

Cognition, and Brain Outcomes: A Review of the 2018 Physical Activity Guidelines. *Medicine and Science in Sports and Exercise*, *51*(6), 1242–1251. https://doi.org/10.1249/MSS.00000000001936

- Etnier, J. L., Nowell, P. M., Landers, D. M., & Sibley, B. A. (2006). A meta-regression to examine the relationship between aerobic fitness and cognitive performance. *Brain Research Reviews*, 52(1), 119–130. https://doi.org/10.1016/j.brainresrev.2006.01.002
- Garriguet, D., Tremblay, S., & Colley, R. C. (2015). Comparison of Physical Activity Adult Questionnaire results with accelerometer data. *Health Reports*, *26*(7), 11–17.
- Gavelin, H. M., Dong, C., Minkov, R., Bahar-Fuchs, A., Ellis, K. A., Lautenschlager, N. T.,
 Mellow, M. L., Wade, A. T., Smith, A. E., Finke, C., Krohn, S., & Lampit, A. (2021).
 Combined physical and cognitive training for older adults with and without cognitive impairment: A systematic review and network meta-analysis of randomized controlled trials. *Ageing Research Reviews*, 66, 101232. https://doi.org/10.1016/j.arr.2020.101232
- Geda, Y. E., Topazian, H. M., Lewis, R. A., Roberts, R. O., Knopman, D. S., Pankratz, V. S., Christianson, T. J. H., Boeve, B. F., Tangalos, E. G., Ivnik, R. J., & Petersen, R. C. (2011). Engaging in Cognitive Activities, Aging, and Mild Cognitive Impairment: A Population-Based Study. *The Journal of Neuropsychiatry and Clinical Neurosciences*, 23(2), 149–154. https://doi.org/10.1176/jnp.23.2.jnp149
- Green, C. S., & Bavelier, D. (2003). Action video game modifies visual selective attention. *Nature*, *423*(6939), 534–537. https://doi.org/10.1038/nature01647
- Green, C. S., Kattner, F., Eichenbaum, A., Bediou, B., Adams, D. M., Mayer, R. E., & Bavelier,
 D. (2017). Playing Some Video Games but Not Others Is Related to Cognitive Abilities: A
 Critique of Unsworth et al. (2015). *Psychological Science*, *28*(5), 679–682.
 https://doi.org/10.1177/0956797616644837
- Green, C. S., & Seitz, A. R. (2015). The Impacts of Video Games on Cognition (and How the Government Can Guide the Industry). *Policy Insights from the Behavioral and Brain*

Sciences, *2*(1), 101–110. https://doi.org/10.1177/2372732215601121

- Guiney, H., & Machado, L. (2013). Benefits of regular aerobic exercise for executive functioning in healthy populations. *Psychonomic Bulletin & Review*, 20(1), 73–86. https://doi.org/10.3758/s13423-012-0345-4
- Hampshire, A., Highfield, R. R., Parkin, B. L., & Owen, A. M. (2012). Fractionating Human Intelligence. *Neuron*, *76*(6), 1225–1237. https://doi.org/10.1016/j.neuron.2012.06.022
- Hillman, C. H., Erickson, K. I., & Kramer, A. F. (2008). Be smart, exercise your heart: Exercise effects on brain and cognition. *Nature Reviews Neuroscience*, 9(1), 58–65. https://doi.org/10.1038/nrn2298
- Hoffman, R., & al'Absi, M. (2004). The effect of acute stress on subsequent neuropsychological test performance (2003). Archives of Clinical Neuropsychology, 19(4), 497–506. https://doi.org/10.1016/j.acn.2003.07.005
- Hogan, C. L., Mata, J., & Carstensen, L. L. (2013). Exercise Holds Immediate Benefits for Affect and Cognition in Younger and Older Adults. *Psychology and Aging*, 28(2), 587–594. https://doi.org/10.1037/a0032634
- Hu, M. X., Turner, D., Generaal, E., Bos, D., Ikram, M. K., Ikram, M. A., Cuijpers, P., & Penninx,
 B. W. J. H. (2020). Exercise interventions for the prevention of depression: A systematic review of meta-analyses. *BMC Public Health*, *20*(1), 1255.
 https://doi.org/10.1186/s12889-020-09323-y
- Huang, H., & Cheng, C. (2022). The Benefits of Video Games on Brain Cognitive Function: A Systematic Review of Functional Magnetic Resonance Imaging Studies. *Applied Sciences*, *12*(11), Article 11. https://doi.org/10.3390/app12115561
- João, K. A. D. R., Jesus, S. N. de, Carmo, C., & Pinto, P. (2018). The impact of sleep quality on the mental health of a non-clinical population. *Sleep Medicine*, *46*, 69–73. https://doi.org/10.1016/j.sleep.2018.02.010

Johannes, N., Vuorre, M., & Przybylski, A. K. (2021). Video game play is positively correlated

with well-being. *Royal Society Open Science*, *8*(2), 202049. https://doi.org/10.1098/rsos.202049

- Kandola, A., & Stubbs, B. (2020). Exercise and Anxiety. In J. Xiao (Ed.), *Physical Exercise for Human Health* (pp. 345–352). Springer Nature. https://doi.org/10.1007/978-981-15-1792-1_23
- Kelly, M. E., Loughrey, D., Lawlor, B. A., Robertson, I. H., Walsh, C., & Brennan, S. (2014). The impact of exercise on the cognitive functioning of healthy older adults: A systematic review and meta-analysis. *Ageing Research Reviews*, *16*, 12–31. https://doi.org/10.1016/j.arr.2014.05.002
- Király, O., Griffiths, M. D., King, D. L., Lee, H.-K., Lee, S.-Y., Bányai, F., Zsila, Á., Takacs, Z. K.,
 & Demetrovics, Z. (2018). *Policy responses to problematic video game use: A* systematic review of current measures and future possibilities. https://doi.org/10.1556/2006.6.2017.050
- Koepp, M. J., Gunn, R. N., Lawrence, A. D., Cunningham, V. J., Dagher, A., Jones, T., Brooks,
 D. J., Bench, C. J., & Grasby, P. M. (1998). Evidence for striatal dopamine release during a video game. *Nature*, *393*(6682), 266–268. https://doi.org/10.1038/30498
- Köhler, C. A., Evangelou, E., Stubbs, B., Solmi, M., Veronese, N., Belbasis, L., Bortolato, B., Melo, M. C. A., Coelho, C. A., Fernandes, B. S., Olfson, M., Ioannidis, J. P. A., & Carvalho, A. F. (2018). Mapping risk factors for depression across the lifespan: An umbrella review of evidence from meta-analyses and Mendelian randomization studies. *Journal of Psychiatric Research*, *103*, 189–207.

https://doi.org/10.1016/j.jpsychires.2018.05.020

Konjarski, M., Murray, G., Lee, V. V., & Jackson, M. L. (2018). Reciprocal relationships between daily sleep and mood: A systematic review of naturalistic prospective studies. *Sleep Medicine Reviews*, *42*, 47–58. https://doi.org/10.1016/j.smrv.2018.05.005

Kroenke, K., Spitzer, R. L., & Williams, J. B. W. (2001). The PHQ-9. Journal of General Internal

Medicine, *16*(9), 606–613. https://doi.org/10.1046/j.1525-1497.2001.016009606.x

Kroenke, K., Spitzer, R. L., & Williams, J. B. W. (2003). The Patient Health Questionnaire-2: Validity of a Two-Item Depression Screener. *Medical Care*, *41*(11), 1284. https://doi.org/10.1097/01.MLR.0000093487.78664.3C

Kroenke, K., Spitzer, R. L., Williams, J. B. W., Monahan, P. O., & Löwe, B. (2007). Anxiety Disorders in Primary Care: Prevalence, Impairment, Comorbidity, and Detection. *Annals* of Internal Medicine, 146(5), 317–325.

https://doi.org/10.7326/0003-4819-146-5-200703060-00004

- Kühn, S., Lorenz, R., Banaschewski, T., Barker, G. J., Büchel, C., Conrod, P. J., Flor, H.,
 Garavan, H., Ittermann, B., Loth, E., Mann, K., Nees, F., Artiges, E., Paus, T., Rietschel,
 M., Smolka, M. N., Ströhle, A., Walaszek, B., Schumann, G., ... Consortium, T. I. (2014).
 Positive Association of Video Game Playing with Left Frontal Cortical Thickness in
 Adolescents. *PLOS ONE*, *9*(3), e91506. https://doi.org/10.1371/journal.pone.0091506
- Landrigan, J.-F., Bell, T., Crowe, M., Clay, O. J., & Mirman, D. (2020). Lifting cognition: A meta-analysis of effects of resistance exercise on cognition. *Psychological Research*, 84(5), 1167–1183. https://doi.org/10.1007/s00426-019-01145-x
- Larson, E. B., Wang, L., Bowen, J. D., McCormick, W. C., Teri, L., Crane, P., & Kukull, W.
 (2006). Exercise Is Associated with Reduced Risk for Incident Dementia among Persons
 65 Years of Age and Older. *Annals of Internal Medicine*, *144*(2), 73–81.
 https://doi.org/10.7326/0003-4819-144-2-200601170-00004
- Lin, T.-W., & Kuo, Y.-M. (2013). Exercise Benefits Brain Function: The Monoamine Connection. *Brain Sciences*, *3*(1), 39. https://doi.org/10.3390/brainsci3010039
- Livingston, G., Huntley, J., Sommerlad, A., Ames, D., Ballard, C., Banerjee, S., Brayne, C.,
 Burns, A., Cohen-Mansfield, J., Cooper, C., Costafreda, S. G., Dias, A., Fox, N., Gitlin, L.
 N., Howard, R., Kales, H. C., Kivimäki, M., Larson, E. B., Ogunniyi, A., ... Mukadam, N.
 (2020). Dementia prevention, intervention, and care: 2020 report of the Lancet

Commission. The Lancet, 396(10248), 413-446.

https://doi.org/10.1016/S0140-6736(20)30367-6

- Mansor, N. S., Chow, C. M., & Halaki, M. (2020). Cognitive effects of video games in older adults and their moderators: A systematic review with meta-analysis and meta-regression. *Aging & Mental Health*, *24*(6), 841–856.
 https://doi.org/10.1080/13607863.2019.1574710
- Marques, A., Marconcin, P., Werneck, A. O., Ferrari, G., Gouveia, É. R., Kliegel, M., Peralta, M.,
 & Ihle, A. (2021). Bidirectional Association between Physical Activity and Dopamine
 Across Adulthood—A Systematic Review. *Brain Sciences*, *11*(7), Article 7.
 https://doi.org/10.3390/brainsci11070829
- McCullagh, P. (1980). Regression Models for Ordinal Data. *Journal of the Royal Statistical Society: Series B (Methodological)*, *42*(2), 109–127. https://doi.org/10.1111/j.2517-6161.1980.tb01109.x
- Mikkelsen, M. E., Shull, W. H., Biester, R. C., Taichman, D. B., Lynch, S., Demissie, E.,
 Hansen-Flaschen, J., & Christie, J. D. (2009). Cognitive, mood and quality of life
 impairments in a select population of ARDS survivors. *Respirology*, *14*(1), 76–82.
 https://doi.org/10.1111/j.1440-1843.2008.01419.x
- Murawska-Ciałowicz, E., Wiatr, M., Ciałowicz, M., Gomes de Assis, G., Borowicz, W.,
 Rocha-Rodrigues, S., Paprocka-Borowicz, M., & Marques, A. (2021). BDNF Impact on
 Biological Markers of Depression—Role of Physical Exercise and Training. *International Journal of Environmental Research and Public Health*, *18*(14), Article 14.
 https://doi.org/10.3390/ijerph18147553
- Nichols, E. S., Nelson, G., Wild, C. J., & Owen, A. M. (2024). A design for life: Predicting cognitive performance from lifestyle choices. *PLOS ONE*, *19*(4), e0298899. https://doi.org/10.1371/journal.pone.0298899

Oei, A. C., & Patterson, M. D. (2013). Enhancing Cognition with Video Games: A Multiple Game

Training Study. PLOS ONE, 8(3), e58546. https://doi.org/10.1371/journal.pone.0058546

- Osimo, E. F., Pillinger, T., Rodriguez, I. M., Khandaker, G. M., Pariante, C. M., & Howes, O. D. (2020). Inflammatory markers in depression: A meta-analysis of mean differences and variability in 5,166 patients and 5,083 controls. *Brain, Behavior, and Immunity*, 87, 901–909. https://doi.org/10.1016/j.bbi.2020.02.010
- Owen, A. M., Hampshire, A., Grahn, J. A., Stenton, R., Dajani, S., Burns, A. S., Howard, R. J., & Ballard, C. G. (2010). Putting brain training to the test. *Nature*, *465*(7299), 775–778. https://doi.org/10.1038/nature09042
- Palaus, M., Marron, E. M., Viejo-Sobera, R., & Redolar-Ripoll, D. (2017). Neural Basis of Video Gaming: A Systematic Review. *Frontiers in Human Neuroscience*, *11*. https://doi.org/10.3389/fnhum.2017.00248
- Pedraza-Ramirez, I., Musculus, L., Raab, M., & Laborde, S. (2020). Setting the scientific stage for esports psychology: A systematic review. *International Review of Sport and Exercise Psychology*, *13*(1), 319–352. https://doi.org/10.1080/1750984X.2020.1723122
- Pike, K. E., Cavuoto, M. G., Li, L., Wright, B. J., & Kinsella, G. J. (2022). Subjective Cognitive Decline: Level of Risk for Future Dementia and Mild Cognitive Impairment, a Meta-Analysis of Longitudinal Studies. *Neuropsychology Review*, *32*(4), 703–735. https://doi.org/10.1007/s11065-021-09522-3
- Plummer, F., Manea, L., Trepel, D., & McMillan, D. (2016). Screening for anxiety disorders with the GAD-7 and GAD-2: A systematic review and diagnostic metaanalysis. *General Hospital Psychiatry*, 39, 24–31. https://doi.org/10.1016/j.genhosppsych.2015.11.005
- Posadzki, P., Pieper, D., Bajpai, R., Makaruk, H., Könsgen, N., Neuhaus, A. L., & Semwal, M. (2020). Exercise/physical activity and health outcomes: An overview of Cochrane systematic reviews. *BMC Public Health*, *20*(1), 1724.
 https://doi.org/10.1186/s12889-020-09855-3

Rao, Y. L., Ganaraja, B., Murlimanju, B. V., Joy, T., Krishnamurthy, A., & Agrawal, A. (2022).

Hippocampus and its involvement in Alzheimer's disease: A review. *3 Biotech*, *12*(2), 55. https://doi.org/10.1007/s13205-022-03123-4

- Roig, M., Nordbrandt, S., Geertsen, S. S., & Nielsen, J. B. (2013). The effects of cardiovascular exercise on human memory: A review with meta-analysis. *Neuroscience & Biobehavioral Reviews*, 37(8), 1645–1666. https://doi.org/10.1016/j.neubiorev.2013.06.012
- Sabbagh, M. N., Boada, M., Borson, S., Chilukuri, M., Dubois, B., Ingram, J., Iwata, A.,
 Porsteinsson, A. P., Possin, K. L., Rabinovici, G. D., Vellas, B., Chao, S., Vergallo, A., &
 Hampel, H. (2020). Early Detection of Mild Cognitive Impairment (MCI) in Primary Care. *The Journal of Prevention of Alzheimer's Disease*, 7(3), 165–170.
 https://doi.org/10.14283/jpad.2020.21
- Sala, G., Tatlidil, K. S., & Gobet, F. (2018). Video game training does not enhance cognitive ability: A comprehensive meta-analytic investigation. *Psychological Bulletin*, 144(2), 111–139. https://doi.org/10.1037/bul0000139
- Schuch, F. B., & Vancampfort, D. (2021). Physical activity, exercise, and mental disorders: It is time to move on. *Trends in Psychiatry and Psychotherapy*, *43*, 177–184. https://doi.org/10.47626/2237-6089-2021-0237
- Shen, B., Ma, C., Wu, G., Liu, H., Chen, L., & Yang, G. (2023). Effects of exercise on circadian rhythms in humans. *Frontiers in Pharmacology*, 14. https://doi.org/10.3389/fphar.2023.1282357

Simons, D. J., Boot, W. R., Charness, N., Gathercole, S. E., Chabris, C. F., Hambrick, D. Z., & Stine-Morrow, E. A. L. (2016). Do "Brain-Training" Programs Work? *Psychological Science in the Public Interest*, *17*(3), 103–186. https://doi.org/10.1177/1529100616661983

Sleiman, S. F., Henry, J., Al-Haddad, R., El Hayek, L., Abou Haidar, E., Stringer, T., Ulja, D., Karuppagounder, S. S., Holson, E. B., Ratan, R. R., Ninan, I., & Chao, M. V. (2016). Exercise promotes the expression of brain derived neurotrophic factor (BDNF) through the action of the ketone body β -hydroxybutyrate. *eLife*, *5*, e15092. https://doi.org/10.7554/eLife.15092

- Smith, P. J., Blumenthal, J. A., Hoffman, B. M., Cooper, H., Strauman, T. A., Welsh-Bohmer, K., Browndyke, J. N., & Sherwood, A. (2010). Aerobic Exercise and Neurocognitive Performance: A Meta-Analytic Review of Randomized Controlled Trials. *Psychosomatic Medicine*, *72*(3), 239. https://doi.org/10.1097/PSY.0b013e3181d14633
- Smith, P. J., & Merwin, R. M. (2021). The Role of Exercise in Management of Mental Health Disorders: An Integrative Review. *Annual Review of Medicine*, 72(Volume 72, 2021), 45–62. https://doi.org/10.1146/annurev-med-060619-022943
- Song, D., Yu, D. S. F., Li, P. W. C., & Lei, Y. (2018). The effectiveness of physical exercise on cognitive and psychological outcomes in individuals with mild cognitive impairment: A systematic review and meta-analysis. *International Journal of Nursing Studies*, 79, 155–164. https://doi.org/10.1016/j.ijnurstu.2018.01.002
- Song, S., Stern, Y., & Gu, Y. (2022). Modifiable lifestyle factors and cognitive reserve: A systematic review of current evidence. *Ageing Research Reviews*, 74, 101551. https://doi.org/10.1016/j.arr.2021.101551
- Spitzer, R. L., Kroenke, K., Williams, J. B. W., & Löwe, B. (2006). A Brief Measure for Assessing Generalized Anxiety Disorder: The GAD-7. *Archives of Internal Medicine*, *166*(10), 1092–1097. https://doi.org/10.1001/archinte.166.10.1092
- Stagg, N. J., Mata, H. P., Ibrahim, M. M., Henriksen, E. J., Porreca, F., Vanderah, T. W., & Philip Malan, T. (2011). Regular Exercise Reverses Sensory Hypersensitivity in a Rat Neuropathic Pain Model: Role of Endogenous Opioids. *Anesthesiology*, *114*(4), 940–948. https://doi.org/10.1097/ALN.0b013e318210f880
- Stojanoski, B., Lyons, K. M., Pearce, A. A. A., & Owen, A. M. (2018). Targeted training: Converging evidence against the transferable benefits of online brain training on cognitive function. *Neuropsychologia*, *117*, 541–550.

https://doi.org/10.1016/j.neuropsychologia.2018.07.013

- Sun, R., Li, X., Zhu, Z., Li, T., Li, W., Huang, P., & Gong, W. (2021). Effects of Combined Cognitive and Exercise Interventions on Poststroke Cognitive Function: A Systematic Review and Meta-Analysis. *BioMed Research International*, 2021(1), 4558279. https://doi.org/10.1155/2021/4558279
- Taylor, C., Fricker, A. D., Devi, L. A., & Gomes, I. (2005). Mechanisms of action of antidepressants: From neurotransmitter systems to signaling pathways. *Cellular Signalling*, 17(5), 549–557. https://doi.org/10.1016/j.cellsig.2004.12.007
- Toril, P., Reales, J. M., & Ballesteros, S. (2014). Video game training enhances cognition of older adults: A meta-analytic study. *Psychology and Aging*, 29(3), 706–716. https://doi.org/10.1037/a0037507
- Vázquez, F. L., Otero, P., García-Casal, J. A., Blanco, V., Torres, Á. J., & Arrojo, M. (2018). Efficacy of video game-based interventions for active aging. A systematic literature review and meta-analysis. *PLOS ONE*, *13*(12), e0208192. https://doi.org/10.1371/journal.pone.0208192
- Verburgh, L., Königs, M., Scherder, E. J. A., & Oosterlaan, J. (2014). Physical exercise and executive functions in preadolescent children, adolescents and young adults: A meta-analysis. *British Journal of Sports Medicine*, *48*(12), 973–979. https://doi.org/10.1136/bjsports-2012-091441
- Wade, L., Leahy, A., Lubans, D. R., Smith, J. J., & Duncan, M. J. (2020). A systematic review of cognitive assessment in physical activity research involving children and adolescents. *Journal of Science and Medicine in Sport*, 23(8), 740–745. https://doi.org/10.1016/j.jsams.2019.12.020
- West, G. L., Zendel, B. R., Konishi, K., Benady-Chorney, J., Bohbot, V. D., Peretz, I., &
 Belleville, S. (2017). Playing Super Mario 64 increases hippocampal grey matter in older adults. *PLOS ONE*, *12*(12), e0187779. https://doi.org/10.1371/journal.pone.0187779

- Wild, C. J., Nichols, E. S., Battista, M. E., Stojanoski, B., & Owen, A. M. (2018). Dissociable effects of self-reported daily sleep duration on high-level cognitive abilities. *Sleep*, *41*(12), zsy182. https://doi.org/10.1093/sleep/zsy182
- Wild, C. J., Norton, L., Menon, D. K., Ripsman, D. A., Swartz, R. H., & Owen, A. M. (2022).
 Disentangling the cognitive, physical, and mental health sequelae of COVID-19. *Cell Reports Medicine*, *3*(10), 100750. https://doi.org/10.1016/j.xcrm.2022.100750
- World Health Organization. (2020). *WHO guidelines on physical activity and sedentary behaviour: At a glance*. https://www.who.int/europe/publications/i/item/9789240014886
- Xie, Y., Liu, S., Chen, X.-J., Yu, H.-H., Yang, Y., & Wang, W. (2021). Effects of Exercise on Sleep Quality and Insomnia in Adults: A Systematic Review and Meta-Analysis of Randomized Controlled Trials. *Frontiers in Psychiatry*, *12*. https://doi.org/10.3389/fpsyt.2021.664499
- Zotcheva, E., Håberg, A. K., Wisløff, U., Salvesen, Ø., Selbæk, G., Stensvold, D., & Ernstsen, L. (2022). Effects of 5 Years Aerobic Exercise on Cognition in Older Adults: The Generation 100 Study: A Randomized Controlled Trial. *Sports Medicine (Auckland, N.Z.)*, *52*(7), 1689–1699. https://doi.org/10.1007/s40279-021-01608-5

Supplementary Tables

	count	mean	std	min	25%	50%	75%	max
SS_max_score	925	5.5	1.05	2	5	5	6	9
GR_final_score	925	17.74	5.03	1	15	18	21	33
DT_final_score	925	21.34	15.64	-19	7	24	34	65
OOO_max	925	15.58	2.12	5	14	16	17	20
ML_max_score	925	7.38	1.12	3	7	7	8	13
RT_final_score	925	75.61	34.46	-23	52	76	98	194
FM_final_score	925	108.78	30.07	9	90	110	128	210
DS_max_score	925	6.84	1.44	2	6	7	8	14
SP_final_score	925	19.31	8.23	2	14	18	24	52
PA_max_score	925	4.5	0.95	2	4	4	5	8
PO_final_score	925	38.2	20.58	-11	23	36	52	111
TS_max_score	925	7.93	1.62	4	7	8	9	14

Table S1: Descriptive statistics of all cognitive tests

contrast	score	df_h1	LLh1	df_LR	LR	р	p.adj
gamer_type	STM	8	-1214.54	2	17.41	0	0.002
gamer_type	reasoning	8	-1201.03	2	21.65	0	0
gamer_type	verbal	8	-1283.85	2	1.78	0.412	1
gamer_type	processing_speed	8	-1114.18	2	20.78	0	0
gamer_type	overall	8	-1094.28	2	38.48	0.00	0
gamer_type	phq2	13	-899.29	2	8.34	0.015	0.216
gamer_type	gad2	10	-554.37	2	0.19	0.907	1
passed_who_guidelines	STM	8	-1214.54	1	2.9	0.088	1
passed_who_guidelines	reasoning	8	-1201.03	1	4.26	0.039	0.547
passed_who_guidelines	verbal	8	-1283.85	1	0	0.966	1
passed_who_guidelines	processing_speed	8	-1114.18	1	0.75	0.386	1
passed_who_guidelines	overall	8	-1094.28	1	0.07	0.79	1
passed_who_guidelines	phq2	13	-899.29	1	11.7	0.001	0.009
passed_who_guidelines	gad2	10	-554.37	1	9	0.003	0.038

Table S2: Results of Likelihood ratio tests for both lifestyle factors across all brain health scores.

Table S3: Pairwise differences in the marginal predicted probabilities of mental health scores between levels of physical activity (no-yes). *p*-values were Bonferroni corrected for N=6 comparison for PHQ-2 and N=4 for the GAD-2.

SE = standard error, z.ratio = z-statistics, p.adj = corrected p-value

scale	score	contrast	estimate	SE	z.ratio	p.adj	
phq2	0	no - yes	-0.12	0.04	-3.23	0.009	**
phq2	1	no - yes	0.03	0.01	3.09	0.014	*
phq2	2	no - yes	0.06	0.02	3.12	0.013	*
phq2	3	no - yes	0.01	0.00	2.54	0.078	
phq2	4	no - yes	0.01	0.00	2.30	0.150	
phq2	5	no - yes	0.01	0.00	2.07	0.266	
phq2	6	no - yes	0.01	0.00	2.32	0.143	
gad2	0-1	no - yes	-0.09	0.03	-2.57	0.040	*
gad2	2-3	no - yes	0.06	0.02	2.60	0.038	*
gad2	4-5	no - yes	0.02	0.01	2.26	0.094	
gad2	6	no - yes	0.01	0.00	2.06	0.158	

Table S4: Results for all pairwise tests of differences in the marginal means between gaming subtypes, within each cognitive score. *p*-values were Bonferroni corrected for N=3 comparisons. *SE* = *standard error, t.stat* = *t-statistic, df* = *degrees of freedom, p.adj* = *corrected p-value.*

score	contrast	estimate	SE	df	t.stat	p.adj	
STM	frequent_gamer - infrequent_gamer	0.146	0.08	916	1.86	0.192	
STM	frequent_gamer - non_gamer	0.345	0.08	916	4.07	< 0.001	***
STM	infrequent_gamer - non_gamer	0.199	0.07	916	2.84	0.014	*
reasoning	frequent_gamer - infrequent_gamer	0.255	0.08	916	3.30	0.003	**
reasoning	frequent_gamer - non_gamer	0.387	0.08	916	4.63	0.000	***
reasoning	infrequent_gamer - non_gamer	0.132	0.07	916	1.90	0.172	
verbal	frequent_gamer - infrequent_gamer	0.106	0.08	916	1.25	0.631	
verbal	frequent_gamer - non_gamer	0.042	0.09	916	0.46	1.000	
verbal	infrequent_gamer - non_gamer	-0.064	0.08	916	-0.85	1.000	
overall	frequent_gamer - infrequent_gamer	0.282	0.07	916	4.09	< 0.0010	***
overall	frequent_gamer - non_gamer	0.464	0.07	916	6.24	< 0.001	***
overall	infrequent_gamer - non_gamer	0.182	0.06	916	2.96	0.009	*
p.speed	frequent_gamer - infrequent_gamer	0.160	0.07	916	2.27	0.070	*
p.speed	frequent_gamer - non_gamer	0.342	0.08	916	4.50	< 0.001	***
p.speed	infrequent_gamer - non_gamer	0.182	0.06	916	2.89	0.012	*

Table S5: Results of likelihood ratio tests (LRTs) for each cognitive score testing interactions between age and lifestyle factors. *df.H1* = *degrees of freedom for the full (H1) model, LL.H1* = *Log Likelihood of the full model, df.Chisq* = *degrees of freedom difference between full and nested (H0) models (also the df of the Chisq test), Chisq* = *likelihood ratio (also the Chi-squared value for the Chisq test), p.unc* = *uncorrected p-value, p.adj* = *corrected p-value.*

contrast	score	df.H1	LL.H1	df.Chisq	Chisq	p.unc	p.adj
age*passed_who_guidelines	STM	11	-832.42	1	1.68	0.195	1.000
age*passed_who_guidelines	reasoning	11	-812.02	1	0.82	0.365	1.000
age*passed_who_guidelines	verbal	11	-899.77	1	0.03	0.873	1.000
age*passed_who_guidelines	overall	11	-741.82	1	0.03	0.870	1.000
age*passed_who_guidelines	p.speed	11	-808.73	1	2.90	0.089	0.887
age*passed_who_guidelines	PHQ-2	14	-545.60	1	0.00	0.997	1.000
age*passed_who_guidelines	GAD-2	11	-311.43	1	2.11	0.147	0.587
age*gamer_type	STM	12	-831.14	2	4.22	0.121	0.969

age*gamer_type	reasoning	12	-812.37	2	0.13	0.939	1.000
age*gamer_type	verbal	12	-899.63	2	0.31	0.854	1.000
age*gamer_type	overall	12	-740.04	2	3.58	0.167	1.000
age*gamer_type	p.speed	12	-807.88	2	4.60	0.100	0.902
age*gamer_type	PHQ-2	15	-545.60	2	0.01	0.996	1.000
age*gamer_type	GAD-2	12	-311.12	2	2.72	0.256	0.769